#### Lot 2475 - Coleman





Siding/Board & Batten: SW7648 Big Chill

Trim: DCR100 Charleston White







Garage Doors: Westfield with Clear Windows



White Windows



# Please Note...

All selections are subject to change based on availability. Please understand the actual colors of these selections may vary slightly from your monitor and these pictures. We cannot guarantee that the images and colors you see accurately portray the final product as some images are used for illustrative purposes only.

Thank you!

## FLOOR PLANS






First Floor Second Floor

### INTERIOR SELECTIONS



Interior Door Style



Balance SW7647 Crushed Ice



Ceilings & Trim SW7006 Extra White



Accent Trim SW9138 Stardew Study Ceiling Shiplap



Stained Pocket Doors In Study & Owner's Entry



Engineered Hardwoods: Palmetto Road, Lyon



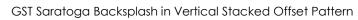
Stair Newel and Baluster

## KITCHEN SELECTIONS











### BUTLER'S PANTRY




Shale Lowers & Hardware





Lyon Flooring


Align Bar Faucet




Vertical Stacked Offset Backsplash



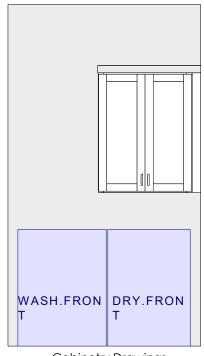
Lighting



LAUNDRY ROOM



Bright White Cabinet & Hardware



Cabinetry Drawings

# OWNER'S BATH Freestanding Tub & Faucet Vanity Lights Bright White Cabinet & Hardware Countertops White Zen Quartz Vanity Mirror Moen Align Fixtures =

12x24 Bathroom Flooring / 12x24 Shower Wall Tile that Transitions to 3x8 Shower Wall Tile

Shower Floor Tile

## POWDER ROOM



Vanity Mirror & Lights



Cabinet Drawings



Moen Align Faucet



Shale Cabinet/Hardware



Lyon Flooring

## BATH 2



Moen Align Fixtures





3x12 Vertical Stacked Offset Wall Tile



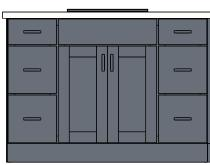
Herringbone Tiled Flooring



Cape Cabinet/Hardware



Vanity Mirror



Cabinet Drawings

BATH 3

## BATH 4








BATH 5 FROG BATH





Mohawk Gulf Sand Flooring

12x24 Tiled Flooring Cabinet Drawings

Cabinet Drawings

# LIGHTING

